

Install Koken (Linux)

1. Download [Koken](#)

```
wget http://install.koken.me/releases/Koken_Installer.zip
```

2. Unzip the Installer:

```
unzip Koken_Installer.zip
```

this will create Koken_Installer/koken/index.php

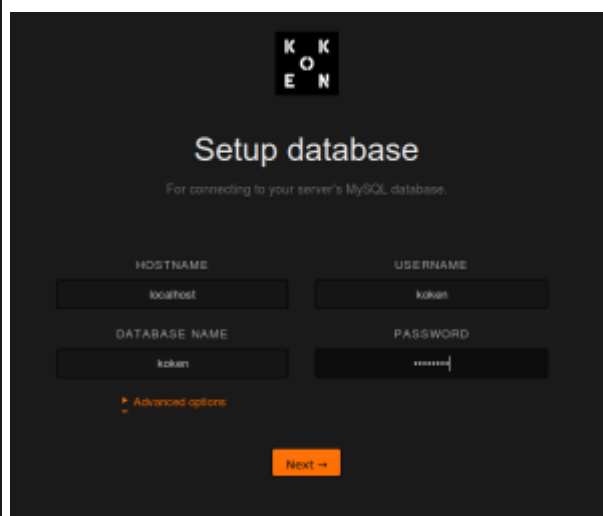
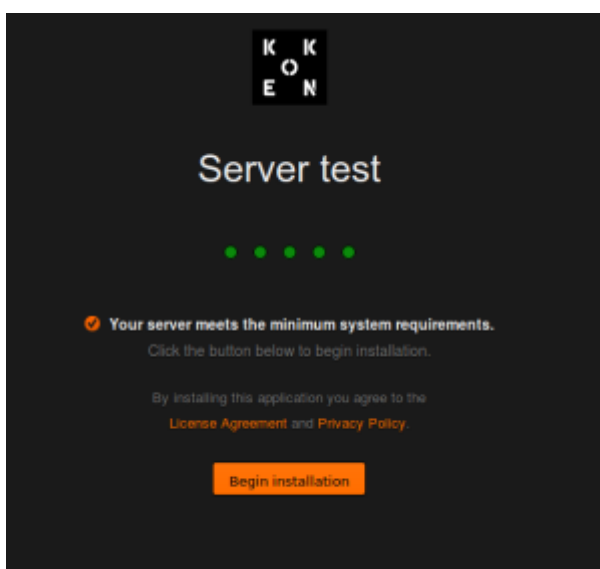
3. Edit the installation script index.php by adding after line 56 this 4 lines:

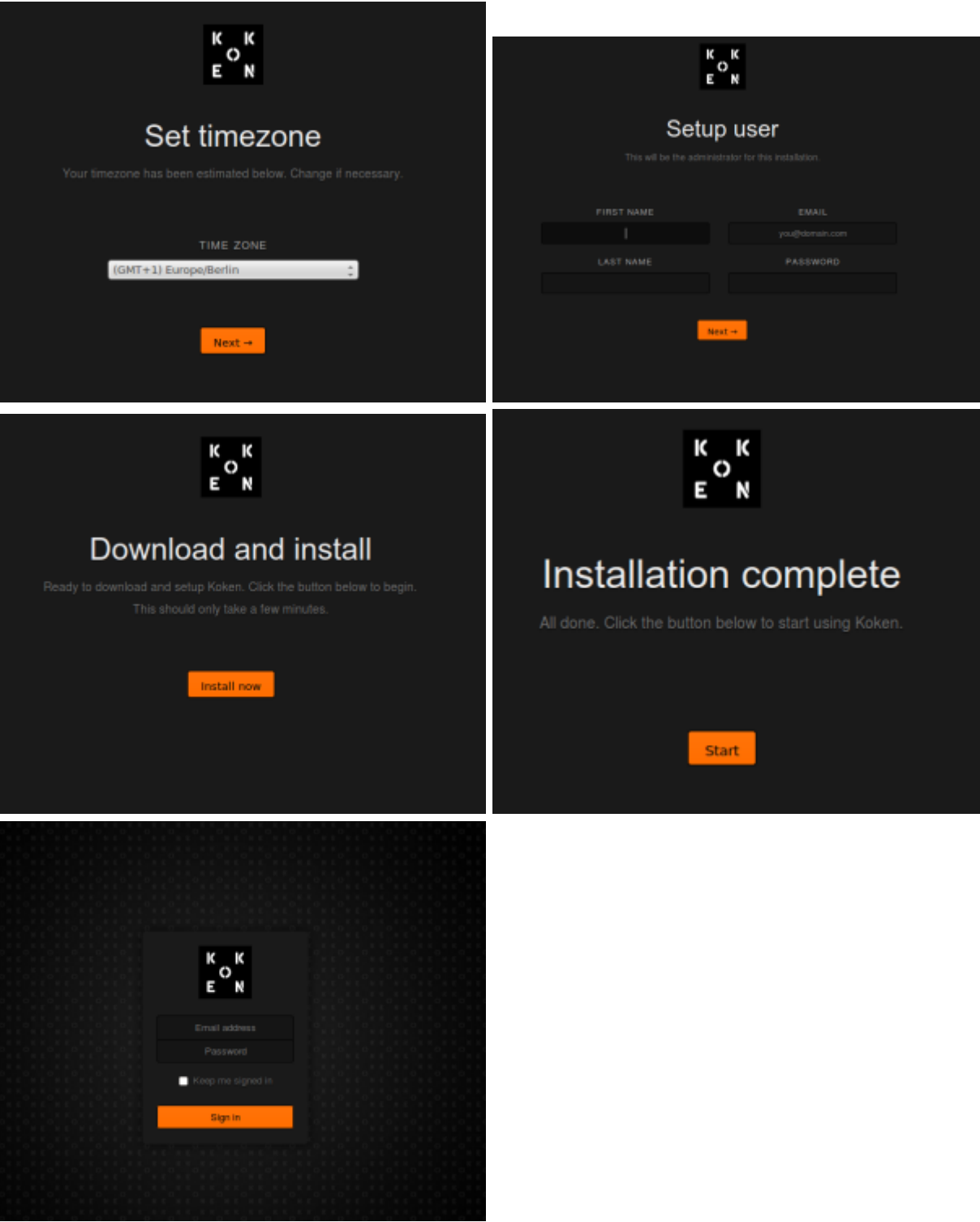
```
# proxy options
curl_setopt($cp, CURLOPT_PROXY, "http://our-proxy.inf.unibz.it");
//your proxy url
curl_setopt($cp, CURLOPT_PROXYPORT, "8080"); // your proxy port number
# proxy options
```

4. Upload the modified installation script index.php to your web server and change appropriate permissions:

```
chown -R www-data /path/to/koken-dir; chmod 777 index.php
```

5. Create a MySQL database, username and password; allow localhost to access database
6. Point your web browser to the installation script index.php
7. If the minimum Server requirements are met the Koken welcome screen will appear. Follow the pages, filling out all the necessary data, e.g. database configuration, administrative details and other configuration settings.
8. At the end Sign in and start using Koken.





Koken files

drwxr-xr-x	6	root	root	89	2013-08-27	14:54	admin
-rwxr-xr-x	1	root	root	6752	2013-08-27	14:53	api.php
drwxr-xr-x	14	root	root	4096	2013-08-27	14:53	app
-rwxr-xr-x	1	root	root	980	2013-08-27	14:53	dl.php
-rwxr-xr-x	1	root	root	192	2013-08-27	14:53	index.php
-rwxr-xr-x	1	root	root	8653	2013-08-27	14:54	i.php
-rwxr-xr-x	1	root	root	208	2013-08-27	14:54	preview.php
drwxr-xr-x	10	www-data	www-data	154	2013-08-26	23:02	storage

Update Koken

When an update is available change this:

- `cd /home/www/default/projects/benincasa-art/app/application/core`
- `vi Koken_Controller.php`
- add after line 33 this 4 lines
- ```
proxy options
curl_setopt($cp, CURLOPT_PROXY, "http://proxy.inf.unibz.it"); //your
proxy url
curl_setopt($cp, CURLOPT_PROXYPORT, "8080"); // your proxy port number
proxy options
```

From:

<https://wiki.inf.unibz.it/> - **Engineering-Tech Wiki**

Permanent link:

<https://wiki.inf.unibz.it/doku.php?id=public:install-koken>

Last update: **2019/01/16 10:03**

